# D.A.V. Public School, Kailash Hills Holiday Homework (2023–24) Class II

Summer Summer almost here
Let's give summer a big fat cheer!
Of this fact we're surely clear
Summer is the best time of the year.



#### Dear Parents,

You are your child's first teacher, their role model. This summer spend some quality time with them, read a book together, travel and discover things together. Let them enjoy the little joys of life with you, their grandparents, the extended family and friends. Make memories and capture the moments spent together.

Please ensure that while they enjoy the summer, they must invest their time in learning activities. Here are some fun activities planned for them.

## ACTIVITY I: Be a Reporter



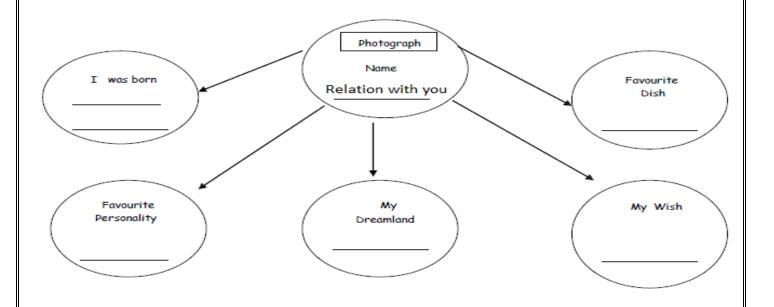
A happy family shares all joys and sorrows and that your family holds a special place in our life. We know yours does too, so here we are, giving you a chance to know your family even better. Be a live reporter.......

Interview any 5 members of your family and put all the information on coloured A4 sheets. Remember to use different sheets for different family members.

Here are some questions you can ask during the interview.

- a) The place where you were born......
- b) Your favourite personality.....
- c) Your favourite tourist place...
- d) Your favourite dish.....
- e) A wish you want to fulfil.....

# Pen down the answers in the following format.



# ACTIVITY II: The Hungry Reader

This summer beat the heat! Sit and read as much as you can.

You can choose from an interesting list of stories below.

When you come back to school narrate any 3 in your own words using props (stick puppets/flash cards/masks)

- 1. Goldilocks and the three bears
- 2. Rapunzel
- 3. The fox and the grapes
- 4. The three little pigs
- 5. Cinderella
- 6. The princess and the pea
- 7. Beauty and the Beast
- 8. Hansel and Gretel
- 9. Little Red Riding Hood
- 10. The lion and the rabbit
- 11. The ant and the grasshopper
- 12. Panchtantra stories

Or any other interesting story

## ACTIVITY III: The Word Tree

Books are our windows to the world. Books help us to learn more about things in the world. With each of the book that you would read, you would learn a lot of new words that can describe the setting, the plot, the characters and their feelings. You should create a tree for this new vocabulary



How to make the "Word Tree"

- 1. Draw a tree on an A3 size sheet.
- 2. Cut leaves out of different coloured sheets.
- 3. Write one new word on each leaf.
- 4. Stick these leaves on your Word Tree'.

Attach at least three leaves every week of your summer holidays.

# ACTIVITY IV: शब्दों की लड़ी

आओ बच्चों, यह रोचक कार्य से अपनी हिंदी शब्दावली को जांचो !



## लड़ी बनाने की विधि

- 1. रंगीन कागज़ ले कर उसे अलग अलग आकार में काट लें (गोल, चौकोर, त्रिकोण)
- 2. पहले, एक कागज़ पर अपने घर में रखीं किसी एक वस्तु का नाम लिख लें |
- 3. अब इस वस्तु के नाम के आखरी अक्षर से शुरू होने वाले किसी अन्य वस्तु का नाम अगले कागज़ पर लिखें |
- 4. फिर तीसरे कागज़ पर दूसरी वस्तु के आखिरी अक्षर से शुरू होने वाले किसी अन्य वस्तु का नाम लिखें |
- 5. ऐसे ही करते करते १५ वस्तुओं के नाम लिख लें |
- 6. अब एक धागा ले कर इन सारे कागज़ों को उस पर लगा दें
- 7. अब हर कागज़ को चमकीले कलम अथवा किसी और सजावट के सामान से सजाएं
- 8. इस लड़ी को संभाल कर रखें और स्कूल के पहले दिन ही ले आएं | ऐसी ही लड़ियों से हम कक्षा को सजाएंगे *l*

# Activity V

समाचार पत्र - हिंदी पत्रिका या किसी भी कहानी की किताब से 10 शब्द खोज कर लिखे और उनसे वाक्य बनाएं ।

# Activity VI

दिए गये वर्णों की सहायता से जंगल का एक चित्र बनाए एवम रंग भरे\ जैसे प से पेड़ ल से लकड़ी , लोमड़ी आदि।

वर्ण- ख, प, ब, भ, त, फ. श, ह, न. श, घ, ग, च, क, र



# इस कार्य को आप एक मॉडल के रूप में प्रस्तुत करेगे

# Activity VII

Tell about Yourself: -

Know me –	
My name	
My age	
My birthday	
My favourite food	-
My favourite colour	-
My best friend	
My favourite game	
My favourite animal	
My favourite flower	-

## **ACTIVITY VIII:**

## Treat but no Heat!



Be a chef this summer!!

Cooking without fire

"THE GREATEST WEALTH IS HEALTH"

STAY FIT! STAY POSITIVE! EAT HEALTHY! STAY HAPPY!


As a special and healthy treat, make a plate of Kebabs for your family.

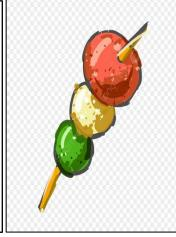
#### TRAFFIC LIGHT FRUIT KEBABS:

To make traffic light fruit kebabs, you will need

- Red fruit such as water melon, plums or strawberries
- · Yellow fruit such as mango, pineapple
- · Green fruit such as green grapes or Kiwi fruit.
- Large toothpicks or kulfi sticks.

Make These Kababs with the help of your mother and serve it in a decorative ways to your family members and click photographs and arrange the photographs on A4 size sheets in an innovative and creative manner.





Activity IX

Using different shapes make a scenery.

## Art & Craft

1) Make a decorative wall hanging/bandhanwar with the help of waste material.

#### Music

- 1) Learn National Anthem, National Song & DAV Anthem.
- 2) Learn two Devotional Songs & two Patriotic song of your choice.

नैतिक शिक्षा कोई दो शिक्षाप्रद कहानियाँ याद कीजिए और छुट्टियों के बाद इसे कक्षा मे सुनाइए ।

Dear students. You can take advantage of this extended time off from school to think about animals, neighbours and community members. Here are some ideas for meaningful ways to reach out to those who need a hand. CARING FOR THE ENVIRONMENT The Holidays are great, but school work can be fun filled and inspiring too. So, here are few interesting activities to keep you going through the summer break. Learn to take care of plants & animals around you. ☐ Water the plants at your home or garden every day. Nature will love you if you love it. So, daily visit a nearby park and feed birds with bajra and water. ☐ Keep a bowl of water outside in the balcony /terrace for the birds to drink water, as it is very hot. Save soil-learn about manures. Use it in your garden. Take any waste bag and pick the garbage thrown in the garden or park near your place to help soil breathe. CULTIVATE MANNERS Remember the four magic words: PLEASE, THANK YOU, EXCUSE ME and SORRY. Make these parts of your personality. At home:  $\square$  Clear the toys, books or colors that remain after you have finished your work. ☐ Honesty is the best policy. Tell the truth at all times. ☐ Be polite. ☐ Restrict the T.V time. Do not sit too close while watching T.V. ☐ Do not waste water and electricity At the dining table: o Take small bites; eat slowly with your mouth closed. o Serve water to your family and friends. o Keep your utensils back in the kitchen. In the Park: □ Don't throw wrappers on the ground. ☐ Don't pluck flowers and leaves.

☐ Wait for your turn on swing and slides.
On the telephone:
If there are no elders around, don't let the phone ring for long, answer it.
Talk softly when someone is speaking on the phone and don't interrupt.
Greet the person on phone before starting the conversation.
Talk softly when someone is speaking on the phone and don't interrupt.
PERSONAL CLEANLINESS
∃ Brush your teeth twice a day.
□ Trim your nails often.
☐ Keep your surroundings and environment clean. Don't throw things out
of the window, car or a balcony.
□ Take bath daily.
make a bag to collect waste/ garbage and carry it while travelling. Later
throw it at the proper place.

# Parents please make your child converse in English at home. Encourage your child to use the following sentences whenever situation demands.

- 1. I am going to the market with my parents.
- 2. Excuse me! Please move a side.
- 3. How can I help you, Mom?
- 4. I will convey your message to Papa.
- 5. Mummy, please make my favorite dish.
- 6. We are going to grandma's house.
- 7. Please take a seat.
- 8. Mummy, what have you made for breakfast?
- 9. I have hurt my knee.
- 10. Sorry uncle / Aunt, I cannot hear you properly, could you please call up again.

## Note: -

- Do all activities on A3 size sheets and compile them in a beautifully decorated handmade folder.
- Revise all the work done in the class in each subject.
- Do one page writing in Hindi & English (20 pages)